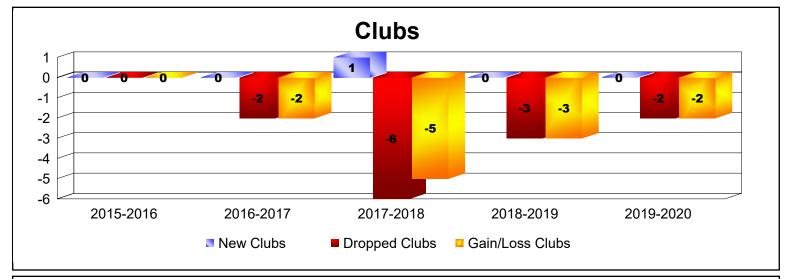
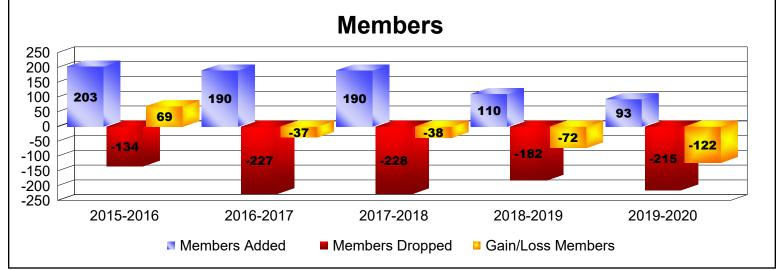
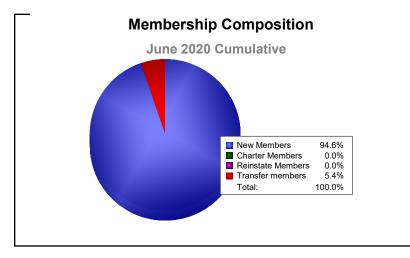
District 332 C

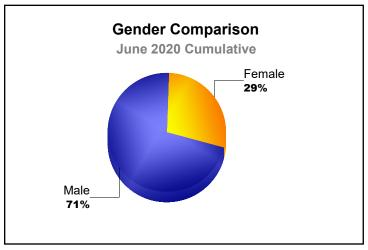
As of June 2020 Cumulative

Year	New Clubs	Dropped Clubs	Gain/ Loss Clubs	New Members	Charter Members	Reinstate Members	Transfer Members	Total Member Added	Total Members Dropped	Gain/ Loss Members
2015-2016	0	0	0	200	0	3	0	203	-134	69
2016-2017	0	-2	-2	151	0	4	35	190	-227	-37
2017-2018	1	-6	-5	125	50	4	11	190	-228	-38
2018-2019	0	-3	-3	92	0	2	16	110	-182	-72
2019-2020	0	-2	-2	88	0	0	5	93	-215	-122
Average	0	-3	-2	131	10	3	13	157	-197	-40









MBR0065 Page 1 of 1 7/7/2020 3:43:57AM